

The fourth round of the 2017 Toyota Sprint Series was held at the beautifully located Anglesey Circuit using the fun Coastal layout which incorporates the corkscrew curves.

Now in its 10th year, there were some well known competitors returning for the championship and a good intake of newcomers. As expected, there was a wide variety of cars, from the modern and sporty GT86 to more classic Celicas, MR2s and more unusual variants such as the Levin. There is a class for every type of Toyota within the series to enhance competition.

Rain was forecast to appear at some point so drivers were keen to get the fast times in early before the weather scuppered their chances.



Location: Anglesey Circuit, North Wales Weather AM: Dry Weather PM: Dry Until Run 7 Entries: 39

Thank you to our 2017 Sponsors







BL+TZ









Kevin Atkins (#09) | 1st

Lauren Blighton (#07) | 2nd



A well subscribed class for lightly modified GT86 cars, there is always a tightly fought battle for the top. Kevin Atkins emerged victor today with his time of 1.22.71 with Lauren Blighton chasing second place with 1.23.33.



M60 JPA

Class N1 Pro

Stuart Tormey (#78) | 2nd



A class for more modified GT86 cars, the two entrants were getting to grips with their modifications, but Mike Anchor drove well and took first place with a 1.23.70, Stuart Tormey in second with 1.28.88.





Keith Stanbury (#61) | 1st



Keith Stanbury was the sole entrant in this class for the more powerful GT86 variants. His time of 1.25.50 earned him 16th overall.

Class F2 Street



Ian Fleming was the sole entrant in this class too, but drove incredibly well, his time of 1.22.29 earning him 7th overall.



Ian Fleming (#56) | 1st



Norman Webster (#59) | 1st



This class for up to 1000cc Normally Aspirated and unmodified cars had one entrant but Norman Webster made good progress throughout the day in his Yaris, even chucking it around when the rain came. He managed to set his fastest time on a cool track on run six, of 1.44.06.

Class J Pro



Modified cars up to 1000cc Normally Aspirated fit into this class, and Steve Arnold improved well throughout the day in his stripped out Aygo, a respectable time of 1.34.00 being his best.

Thank you to our 2017 Sponsors













James Clayton (#12) | 1st



This is a class for standard cars up to 1350cc Normally Aspirated. James Clayton is on his own in this class but the circuit worked well for him and his fastest time was 1.31.71.



<u>Class E Pro</u>

Jay Smith (#19) | 2nd



For more modified cars with low power, the Starlet is the vehicle of choice currently in this class. Guy Bentley was a clear leader here with a 1.27.80 earning him the hard charger award for drivers who make an impression on the day. Jay Smith could not get close, with his 1.31.31 earning him runner up.

Thank you to our 2017 Sponsors














Roger Greaves (#13) | 1st

Class D Street

Jaik Dean (#28) | 2nd



A popular class for engines up to 1600 Normally Aspirated - Roger Greaves was back in the Levin, and set a first place time of 1.29.06 just before the rain. Chasing was Jaik Dean in the Yaris T Sport and a time of 1.30.60.



Class D Pro

Sally-Anne Elliott (#16) | 2nd



For more modified cars up to 1600cc Normally Aspirated, the Yaris T Sport is popular although there is also a Starlet. Today, Jay Wood brought his well prepared Yaris and set a great time of 1.28.46 on run 5. Sally-Anne Elliott was runner up with a 1.29.87.





Gary Cooper (#35) | 1st

Alex Fung (#14) | 2nd





Cars over 1600cc Normally Aspirated populate this class, and the battle for the top could not have been closer. Gary Cooper was the eventual victor with his time of 1.23.44 in the Celica, being very heavily chased by Alex Fung in the Altezza with his time of 1.23.44.


Class B Pro



The sole entrant of this class hasn't had an uneventful round this season and this was no exception. Having to weld a turbo oil drain pipe in between runs, Phil Cutler then couldn't improve on his 1.19.49 set on run 4 – still earning his a 4th overall in the MR2 Mk1 4A-GTE.



Phil Cutler (#04) | 1st



Andrew Haw (#08) | 1st

ass as street

Michael Annely (#64) | 2nd



This class for over 1600cc forced induction standard cars had Andrew Haw take first place in his Celica GT4 with a time of 1.24.11 and Michael Annely in his MR2 have second place with a 1.31.40.

Class A3 Pro



Tom Thorpe and his Celica had this class to themselves but is proving a good competitor for the top 3 overall. He was charging hard today and his fantastic time of 1.19.46 also earned him 3rd overall.



Tom Thorpe (#05) | 1st



Jason Hales (#72) | 1st



Newcomer Jason Hales was on his own in this class with his MR2, but drove well and was at the top end of the time sheet all day. His time of 1.20.74 earned him 6th overall.



Adrian Smith (#01) | 1st




Andy Bunney (#02) | 2nd



The most seriously prepped cars are placed in the Pro-Tuner class, and no one could get close to Adrian Smith and his GT86R and a cracking time of 1.14.83. Andy Bunney and the Celica GT4 were the easy takers of second place, with their 1.17.09.

 Image: Second performance
 <thImage: Second performance</th>
 Image:







2017

2 2 8 3 5 T 4 4 C 5 3 L 6 72 H 7 56 F 8 9 A 9 7 B 10 35 C 11 14 F 12 10 A 13 24 V 14 8 H 15 43 R	Name Smith Adrian	Class	T 1		_	-						
2 2 8 3 5 T 4 4 C 5 3 L 6 72 H 7 56 F 8 9 A 9 7 B 10 35 C 11 14 F 12 10 A 13 24 V 14 8 H 15 43 R	Smith Adrian		Time	Gap	Run 1	Run 2	Run 3	Run 4	Run 5	Run 6	Run 7	Run 8
3 5 T 4 4 C 5 3 L 6 72 H 7 56 F 8 9 A 9 7 E 10 35 C 11 14 F 12 10 A 13 24 V 14 8 H 15 43 R	uniti Aurian	Pro	1:14.83		1:15.40	1:15.82	1:15.70	1:15.18	1:15.78	1:14.83		
4 4 C 5 3 L 6 72 H 7 56 F 8 9 A 9 7 B 10 35 C 11 14 F 12 10 A 13 24 V 14 8 H 15 43 R	Bunney Andy	Pro	1:17.09	2.26	1:23.80	1:20.93	1:18.76	1:19.73	1:17.20	1:17.09		1:30.03
5 3 L 6 72 H 7 56 F 8 9 A 9 7 B 10 35 C 11 14 F 12 10 A 13 24 V 14 8 H 15 43 R	Thorpe Tom	A3-P	1:19.46	4.63	1:21.43	1:21.15	1:19.82	1:19.98	1:20.30	1:19.46	1:22.95	
6 72 H 7 56 F 8 9 A 9 7 B 10 35 C 11 14 F 12 10 A 13 24 V 14 8 H 15 43 R	Cutler Phil	B-P	1:19.49	4.66	1:19.91	1:19.98	DISQ	1:19.49	1:21.21	1:20.31	1:22.71	1:30.94
7 56 F 8 9 A 9 7 B 10 35 C 11 14 F 12 10 A 13 24 V 14 8 H 15 43 R	Levinson Nigel	Pro	1:19.50	4.67	1:30.66	1:25.95	1:22.87	1:21.47	1:21.31	1:19.50		
8 9 A 9 7 B 10 35 C 11 14 F 12 10 A 13 24 V 14 8 H 15 43 R	Hales Jason	A2-P	1:20.74	5.91	1:21.12	1:22.75	1:20.74	1:20.90	1:20.96	1:21.42	1:24.12	1:30.75
9 7 B 10 35 C 11 14 F 12 10 A 13 24 V 14 8 H 15 43 R	Fleming lan	F2-S	1:22.29	7.46	1:23.40	1:23.44	1:22.96	1:23.05	1:22.29	1:22.40	1:31.17	1:35.03
10 35 C 11 14 F 12 10 A 13 24 V 14 8 H 15 43 R	Atkins Kevin	N1-S	1:22.71	7.88	1:23.24	1:22.98	1:23.13	1:22.71	1:22.98	1:23.54	1:32.65	1:31.58
11 14 F 12 10 A 13 24 V 14 8 H 15 43 R	Blighton Lauren	N1-S	1:23.33			1:23.83	1:24.43	1:23.33	1:24.19	1:23.79	1:31.60	
12 10 A 13 24 V 14 8 H 15 43 R	Cooper Gary	C-S	1:23.41	8.58	1:24.30	1:24.01	1:24.50	1:24.20	1:23.41	1:24.43		
13 24 V 14 8 H 15 43 R	Fung Alex	C-S	1:23.44	8.61	1:24.81	1:24.51	1:25.43	1:23.44	1:24.33	1:23.79	DISQ	1:44.24
14 8 H 15 43 R	Anchor Mike	N1-P	1:23.70	8.87	1:24.50	1:24.14	1:23.70	1:24.09	1:24.19	1:24.53	1:32.88	
15 43 R	Verner Tomas	N1-S	1:23.82	8.99	1:24.05	1:24.56	1:24.50	1:24.06	1:23.84	1:23.82	1:34.52	1:45.44
	Haw Andrew	A3-S	1:24.11	9.28	1:25.14	1:25.96	1:25.32	1:24.67	1:25.06	1:24.11	1:28.63	
16 61 S	Riley Jon	Jon C-S 1:25.26 10.43 E		DISQ	1:27.33	1:27.11	1:25.26	1:26.49	1:26.80			
	Stanbury Keith	F1-S	1:25.50	10.67	1:25.61	1:26.65	1:25.50	1:26.27				
17 15 N	McKay Richard	C-S	1:25.88	11.05	1:27.06	1:27.17	1:25.88	DISQ	1:27.63	1:26.96	1:31.62	
18 49 S	Shore Neal	N1-S	1:26.97	12.14	1:28.55	1:28.02	1:27.17	1:26.97	1:27.75	1:27.56	1:34.57	1:34.85
19 11 T	Tsang Keith	C-S	1:27.36	12.53	1:27.78	1:27.36	1:28.34	1:28.69	1:29.07	1:28.61	1:33.49	
20 17 K	Keeler Alec	N1-S	1:27.40	12.57	1:28.63	1:28.19	1:27.40	1:27.45	1:29.68	1:28.09	1:40.30	
21 32 B	Bentley Guy	E-P	1:27.80	12.97	1:28.39	1:28.38	1:28.99	1:27.90	1:27.80	1:29.10	1:36.54	1:35.63
22 57 V	Wood Jay	D-P	1:28.46	13.63	1:29.10	1:28.93	1:28.82	1:28.48	1:28.46	1:28.97	1:36.64	
23 78 T	Tormey Stuart	N1-P	1:28.88	14.05	1:28.88	1:30.05	1:29.92	1:30.65	1:30.92	1:29.27	1:37.34	1:42.07
24 13 G	Greaves Roger	D-S	1:29.06	14.23	1:29.26	1:29.66	1:30.18	1:33.70	1:29.79	1:29.06		
25 16 E	Elliott Sally-Anne	D-P	1:29.87	15.04	1:32.99	1:31.91	1:30.53	1:29.87	1:32.62	1:30.35		
26 21 H	Haw Becca	D-P	1:30.53	15.70	1:34.70	1:32.29	1:31.78	1:30.59	1:31.04	1:30.53		
27 28 D	Dean Jaik	D-S	1:30.60	15.77	1:31.77	1:31.14	1:30.75	1:30.60	1:30.70	1:30.90	1:38.58	1:42.27
28 69 D	Duckworth Simon	N1-S	1:30.74	15.91	1:31.28	1:30.74	1:31.64	1:32.92	1:31.70	1:32.91	1:37.70	1:38.96
29 47 N	Murphy Patrick	D-S	1:30.97	16.14	1:46.76	1:33.28	1:32.19	1:31.48	1:30.97	1:31.52	1:37.98	
30 19 S	Smith Jay	E-P	1:31.31	16.48	1:32.15	1:31.44	1:32.21	1:31.31	1:32.87	1:31.97	1:43.37	
31 71 H	Hawrylak Stan	E-P	1:31.37	16.54	1:32.24	1:34.88	1:32.47	1:31.37	1:31.95	1:31.75		
32 64 A	Annely Michael	A3-S	1:31.40	16.57	1:37.47	1:34.87	1:35.71	1:33.57	1:34.39	1:31.40	1:39.71	
33 12 C	Clayton James	E-S	1:31.71	16.88	1:34.55	1:34.29	1:32.13	1:31.71	1:32.71	1:32.46	1:42.11	
34 20 S	Street Gary	D-P	1:32.34	17.51	1:36.66	1:33.84	1:33.02	1:32.34	1:32.53	1:33.06		
35 48 A	Arnold Steve	J-P	1:34.00	19.17	1:34.22	1:34.33	1:34.66	1:34.40	1:34.00	1:34.58	1:49.32	
36 29 C	Cantelo Dean	D-S	1:34.11	19.28	1:34.89	1:34.78	1:34.97	1:34.11	1:35.45	1:34.56	1:43.27	
37 62 J	Jordan Debbie	N1-S	1:36.91	22.08	1:43.27	1:39.71	1:38.63	1:37.58	1:41.39	1:36.91	1:50.04	
38 59 V	Webster Norman	J-S	1:44.06	29.23	1:45.50	1:46.42	1:44.92	1:44.71	1:47.38	1:44.06	1:58.44	1:54.27
39 70 B	Bradbury Claire	N1-S	1:44.31	29.48	1:48.76	1:48.76	1:46.86	1:44.31	1:47.00	1:47.44	1:59.50	

ΤΟΥΟΤΑ

Thank you to our 2017 Sponsors

G

GROUP















RRG To	PLACE ANA	et Serie: ×											-	ń	wa - 0
RG	TOYC	ITA SPRINT SERIES	RESULTS AR	CHI	IVE				EVENTS		DRIVERS	SEASONS	CLASSES	VINUES	STATS
			2017 SE/	ASON	1								CLASS LEADER	1	
RRENT		STANDINGS Lines Arreno Arreno Astrono Astrono Conte Tom Trucys Tom Trucys Tom Sturys Andy Bunney Nigel Levinson Tomas Verneer Kevin Astins Angren Isaw Angren Isaw Angren Graves Subarno Eliott Mark Burton Jaki Cean Subarno Stuart Formey Lavern Bilotton	0 Grad GENERI Draw Dense 6 Pro A Pro Pro Tuner Pro Tuner Pro Tuner Pro Tuner NI Street A Street C Street D Street D Street NI Street NI Street NI Street NI Street NI Street NI Street NI Street NI Street	ET E 1900 R1 68 69 70 66 64 63 58 555 552 45 75 45 75 45 75 45 75 45 75 67	R2 75 73 720 60 60 60 61 58 57 55 0 51 74 49 68 65	1 1 1 1 1 1 1 1 1 1 1 1 1 1 1 1 1 1 1	R4000000000000000000000000000000000000	R5 0 0 0 0 0 0 0 0 0 0 0 0 0 0 0 0 0 0 0	2 STREET 0 R6 0 0 0 0 0 0 0 0 0 0 0 0 0	1 P20 (1) Sum 215 213 211 204 200 189 189 184 166 150 148 146 150 148 142 141 137	20141 12 2000000 Dropped 0 0 0 0 0 0 0 0 0 0 0 0 0 0 0 0 0 0 0	Total 215 213 204 204 204 200 189 184 166 150 148 150 146 141 141 137	F2 Street N1 Pro	Christian Timmi Barry Mason Tom Thorpe Andrew Haw Phil Curler Mark Burton Alex Fung Sallyanne Elliott Roger Creaves Jay Smith Steven Allison Steven Antold Keth Stanbury Ian Fleming Cheng Vi Kong	Steve Lawson Dan Thompson Paul Thomas Richard McKay
89012345678901234567	45213644572651323145	Lauren sightson Lauren sightson Tim Huxikey Say Smith Patrick Morphy Mite Annon Cary Cooper Dean Cattelio Dan Sarty Alec Keeler Cary Bentey Damian Wilkinson Mathew Toom Mathew Toom Sate Sate Paul Thomas Cary Street Steven Allion Jonny Milere Adam Levinson	Al Sofreet NI Sofreet D Froe D Street NI Street C Street D Street Al Sofreet D Street D Stree	675 373 382 608 586 575 60 530 530 530 422 427 40 74 0	05 0 22 51 1 23 8 0 9 3 3 4 28 4 4 3 7 0 0 0	0 6 7 7 9 4 5 9 4 5 0 6 0 0 0 0 0 0 0 0 0 0 0 0 0		000000000000000000000000000000000000000	000000000000000000000000000000000000000	132 132 127 127 127 127 127 122 121 120 117 115 118 107 102 97 86 85 84 80 74 74	000000000000000000000000000000000000000	132 132 132 127 127 127 127 127 127 127 127 127 12	NI Street Tomus Verner N2 Standard Bob Ridge Stear EVENS R1 Blyton Park (Sun 2nd Apri R2 Croft (Sun 14th May) R3 Kendrew Barracks (Sun 9t R4 Anglesey (Sun 20th Augu R5 Cadwell Park (Sun 1st Oct R6 Snetterron (Sat 21st Octool		n l) h July) ober)

Check out the latest and archived results from the Toyota Sprint Series at the new Sprint Results website.

Covering all the stats you could possibly need from all the seasons since 2008.

Thanks to Team Cutler for providing this fantastic resource!

www.sprintresults.com

Thank you to our 2017 Sponsors













Photos courtesy of Dan Steeples. Please visit Dan's site if you wish to see more or purchase your own pictures from the day:

http://sprintseries.dansteeples.co.uk

A huge thank you to our 2017 sponsors:

RRG Toyota - Series Overall Sponsor - RRG-Group.com

Blitz UK - Japanese Parts Supplier - Blitz-UK.co.uk

Fensport - Toyota Parts Supplier - Fensport.co.uk

Javelin Trackdays - Trackday Organisation - JavelinTrackDays.co.uk

SuperPro - Polyurethane Suspension Specialists - SuperPro.eu.com

Summit & Swave - Chassis Bars & Suspension Arms - InvoAuto.co.uk

HKS Europe - Japanese Parts Supplier - HKSEurope.com

Toyota Sprint Series

8 Dock Road Chatteris Cambridgeshire PE16 6RE United Kingdom

Tel: +44 (0)1354 696968 Support & Administration - Peter Jebson Series Co-ordinator - Adrian Smith Race Reports - Vix Cutler & Mark Nias

http://www.toyotasprint.com

Thank you to our 2017 Sponsors







BL+TZ





